



Company Address: Issue Date: Valid to:

Document Version: **Revision Date:**

27 May 2024 27 May 2029 1.1

13 June 2024



Amata City Chonburi Induatrial Estate, 700/377, Moo 6, Donhuaroh, Muang Chonburi. Chonburi. 20000





acoustic solution



EPD Type	Cradle to Gate with modules C1 - C4 and module D (A1 - A3, C and D)						
EPD Number	FEL:FE01:202	FEL:FE01:2024:EP					
Issue Date	27 May 2024	27 May 2024					
Valid Until	27 May 2029						
GPI Version	Version 2.1						
PCR				is core Product Category Rules (PCR) [Sub /ersion 1 (Global GreenTag International,			
	; ; ; ; ; ; ; ; ; ; ; ; ; ; ; ; ; ; ;	LCA Developed by AnKang, Chengdu IKE Environ Technology Co., Ltd.					
Internal	A		LCA Reviewed by International Pty L	/ Dr.Nana Bortise-Aryee, Global GreenTag _td			
	21/05/2024		EPD Reviewed by International Pty L	/ Dr.Nana Bortise-Aryee, Global GreenTag _td			
External	24/05/20	024	Independent Thir Klima.	nt Third-Party Reviewed by Angel Avadi, 4A			
Verification	Independent external verification of the declaration and data, mandatory for business- to-consumer communication according to ISO 14025:2010[2].						
Communication		This EPD discloses potential environmental outcomes compliant with EN 15804 for business-to-business communication.					
Comparability	15804. Differe	ent progra	m EPDs may not	comparable if they do not comply with EN be comparable. Comparability is further nd data source used.			
Reliability			expressions that do safety margins or	not predict impacts on category endpoints, risks.			
Owner	This EPD is th	ne property	of the declared ma	anufacturer.			
Explanations	Further explanatory information is available at info@globalgreentag.com or by contacting epd@globalgreentag.com.						
EPD Program Ope	PD Program Operator LCA and		EPD Producer	Declaration Owner			
Global GreenTag Intern	Global GreenTag International Pty Ltd IKE		mental Technology	Feltech Manufacturing Co. Ltd.			
Brisnane City CITD 4000		No.139 Kehua Middle Road, Wuhou District		Amata City Chonburi Industrial Estate, 700/377, Moo 6, Donhuaroh, Muang Chonburi. Chonburi. 20000 Thailand			
Phone: +61 1300 263 586		Phone: +86	18280064252	Phone: +66 2240 3041-2			
http://www.global	greentag.com	http://www.il	ke-global.com	https://www.feltech.co.th/en/#			
GLOBAL GREENTAG INTERNATIONALE green product certification trust brands GREENTAG GREENTAG INTERNATIONALE Green product certification trust brands GREENTAG INTERNATIONALE INTERNATIONALE							



Program Description

EPD Scope	Cradle to gate with options (A1 to A3, C1-C4 and D)
EPD Type	EPD based on specific site and product data
System boundary	The system boundary with nature included processing material and energy system inputs, transport to factory gate, manufacturing plus packing, waste disposal, as well as waste removal and waste disposal after the expiration of product life.
Stages included	A1-A3, C1-C4, D
Stages excluded	A4-A5, B1-B7
Information Modules	Figure 1 depicts all modules being declared including some with zero results. Any module not declared (MND) does not indicate a zero result.

Model	Actual	Scenarios												Potential
Information	Life Cycle	Assessment												Supplementary
Stages	Product	Construction	Use							End	۱ of	Life		Benefit & load
Modules	FIOUUCI	Construction	Use								1-01-	-Lite	;	beyond system
Unit Operations	A1 A2 A3	A4 A5	B1	B2	B3	B4	B5	B6	B7	C1	C2	C3	C4	D
Cradle to grave phases	Resources Transport Manufacture		Use	Maintain	Repair	Replace	Refurbish	Energy Use	Water use	Demolish	Transport	Process Waste	Disposal	Reuse
Modules Declared	✓ ✓ ✓	NDND	ND	ND								✓	√	✓

Figure 1 Phases and stages of Cradle to Gate.

ND = Module not declared

✓= included



General Product Information

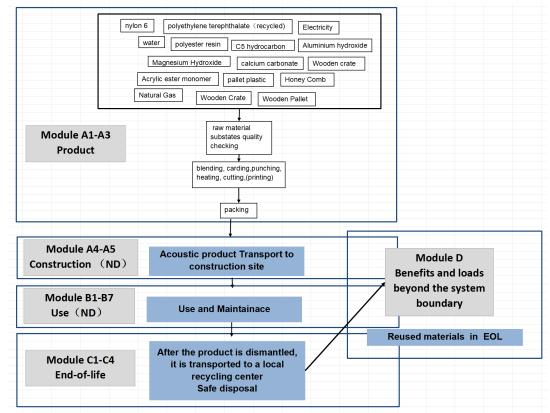
Brand Name & Code	Feltech's acoustic flooring
Range Names	Feltech, Acoustic Carpet Tile
Geographical Area	Thailand
Application	Indoor flooring
Function in Building	Floor covering
Reference Service Life	15 Years
Declared Unit	The declared unit is 1 m ² of Feltech Carpet Tile with a weight of 2.5 kg/m ² from cradle to Gate with options, C1-C4 and module D
Manufacturer Warranty	15 Years
Manufacturing Site	Amata City Chonburi Induatrial Estate, 700/377, Moo 6, Donhuaroh, Muang Chonburi. Chonburi. 20000
Site Representation & Geography	Bangkok, Thailand
Substances Of Very High Concern	Contains no substances that exceed 0.1% (1000 ppm) in the "Candidate List of Substances of Very High Concern for authorisation" of the European Chemicals Agency

Table 1 Feltech - Acoustic Carpet Tile Collection specifications

Table 11 ellecti - Acoustic Calper The Collection specifications							
Attribute	Comment	Date					
Density	275 – 300 kg/m ³						
Range and Variability	Feltech Carpet Tile			2024.02			
Product weight	Thickness (mm)	kg/m ²		2024.02			
	7 mm	2.10					
	8 mm 2.4						
	10 mm	2.75					

Note: Specifications are current at time of publishing. Please check currency of specifications with manufacturer.





Manufacturing Process

Figure 2 Feltech Acoustic Carpet Tile Collection Cradle to Gate System Boundary

Product Components

In product content listed below the % mass has a $\pm 5\%$ range and a confidence interval that is 90% certain to contain true population means at any time. Listing such 90 $\pm 5\%$ certainty considers normal resource acquisition, supply chain, sedimentation, seasonal, manufacturing and product colour variation over this EPD's 5-year validity period. This also allows for intellectual property protection whilst ensuring fullest possible transparency.

Table 2 List of key components and additives by function, type, key operation, source and amount.

Component	Material	Source	Amount
Solution Dyed Nylon Filaments	Nylon 6	Thailand	25-30%
Polyethylene Terephthalate	Polyethylene terephthalate	Thailand	0-5%
Styrene Butadiene Rubber Latex	PET,PA	Germany	5-10%
Aluminum Hydroxide (ATH)	Aluminium hydroxide	Thailand	5-10%
Calcium Carbonate	Calcium carbonate	Thailand	5-10%
Carbon Black	Carbon black	Thailand	0-5%
Fume Silica	Silica fume		0-5%
Anti-microbial	Undecanol monoglyceride emulsion	Thailand	0-5%
Water Repellent Agent	Modified polymer emulsion	Thailand	0-5%
Recycled Polyethylene Teraphthalate staple fiber	Polyethylene terephthalate(recycled)	Thailand	25-30%



Environmental Product Declaration Global GreenTag^{Cert™} EPD Program Compliant to EN 15804+A2 and ISO 14025 n

Component		Material	Source	Amount
Polyethylene Teraphthalate staple melting fiber	low	Polyethylene terephthalate	Korea	0-5%
Hydrocarbon resin		C5 hydrocarbon	Thailand	5-10%
Polyolefin resin		Polyester resin	Thailand	5-10%
Magnesium Hydroxide	Magnesium Hydroxide	Thailand	5-10%	
Packing				
Plastic pallet		Polyethylene	Thailand	15-20%
Carton		Box-board carton	Thailand	45-50%
Card board		Corrugated board box	Thailand	5-10%
Honey Comb		Corrugated board box	Thailand	10-15%
Wooden Pallet and Wooden crate		Wooden furniture	Thailand	10-15%

Program Description

Product Stages Included	 A1 Raw material supply Raw material acquisition, extraction, refining and processing Electricity generated from all sources with extraction, refining & transport A2 Transport internal and to the factory gate A3 Manufacture of product, co-products and plus packaging Production of ancillary material System flows leaving at end-of-waste boundary allocated as co-products C1 Deconstruction demolition C2 Transport to waste processing C3 Waste processing for reuse, recovery and/or recycling C4 Disposal D Reuse, recovery and/or recycling potentials, expressed as net impacts and benefits.
Cut off criteria	In this study, waste transport during the production phase is not considered, as the mass volume of waste is small and the transport distance is less than 100 km. In case of insufficient input data or data gaps for a unit process, according to the EN15804 requirement, the cut-off criteria chosen is 1% of renewable and non- renewable primary energy usage and 1% of the total mass of that unit process. The total neglected input flows of the cradle to grave stage, e.g. per module A1- A3, A4-A5, B1-B5, B6-B7, and C1-C4 shall be a maximum of 5% of energy usage and mass. In this study, the neglected flow is "Anti-microbial", "Water Repellent Agent", "Plastic strap", "OPP Tape", "Plastic bag", "Stretch Wrapping", and the total neglected mass does not exceed 1% of the total mass of the production unit process. Since the system boundary of this study does not include the CONSTRUCTION PROCESS STAGE of A4-A5, the final disposal of the packaging was not considered in the study.
Data collection Year	2023
BacKground Data	Table 2



Allocations Method	For production stage allocation be distinguished between multi-input and multi- output processes -Multi-input processes: Allocation is based on physical properties and is based on weight. For example, a variety of acoustic products are produced in one factory. The consumption of the Acoustic Carpet Tile Collection is obtained by dividing the total annual production weight of each product by the total weight of all the products produced in the factory, obtaining the weight ratio of target product, and then multiplying by the total data. -Multi-output processes: Rejected products from the production process are sold, and because the selling price is unclear, they are still allocated by weight as by-products. At the same time, production process generates wastes that are capable of energy recovery, and in this study only the load of its incineration and disposal is considered conservatively, as for the heat generated by waste incineration, it is not allocated but disclosed in module D. Other outputs, such as other solid waste, etc follow mass allocation. For reuse, recycling, and recovery allocation, the Cut-off allocation approach is adopted in the case of any recycled content, which is assumed to enter the system burden-free. Only environmental impacts from the point of recovery and forward (e.g., collection, sorting, processing, etc.) are considered.
Scenario Modelling Assumption	Stage A - production stage: The raw material Hydrocarbon resin (C5 hydrocarbon) was used in the production of Feltech Acoustic Carpet Tile Collection in an amount of less than 10% which was not in the background database, so they were substituted with C3 hydrocarbon mixture from Ecoinvent database. Stage C - end of life: It is assumed that the product be dismantled manually and transported from building site to waste processing is 161 km (100 miles) by diesel-powered truck(unspecified). After the Acoustic Carpet Tile Collection been transported, assumes Acoustic Carpet Tile Collection are broken up by machine and the PET materials in them are recycled ¹ , and the recycling rate is about 5%. It is assumed that the energy consumption of the machine for crushing each square meter of waste products is 0.2 kWh, and after that the remaining waste will be disposed of in a landfill.
Assumption	Stage D - benefits and loads beyond the system boundary: Acoustic Carpet Tile Collection in the stage C of the stripped PET material due to the use of Cut-off allocation method, recycled PET further recycling process and the next life cycle of the original PET substitution credit is not taken into account, and the product production of the "Recycled Polyethylene Terephthalate staple fiber" used in the recycled PET raw materials are also considered to be 0 of the environmental impact. In addition, waste generated in the production stage that is capable of heat recovery is assumed to have a calorific value of combustion of 11.74 MJ/kg (based on the calorific value in the Ecoivent 3.10 dataset "treatment of municipal solid waste, municipal incineration"), and substituting the resulting calorific value with natural gas, which has a calorific value of 36 MJ/m ³ .

¹ What a Waste: A Global Review of Solid Waste Management. The World Bank. 2012.



Table 3 Data sources for Feltech Acoustic Carpet Tile Collection Material Data							
Component	Description	Material Dataset	Source	Date			
Acoustic Carpet T	ile Collection		r	T			
Solution Dyed Nylon Filaments	Nylon 6	Nylon 6, glass-filled (Rest of world)	EI 3.9.1	2022			
Polyethylene Terephthalate non woven spunbond	Polyethylene terephthalate	Polyethylene terephthalate, granulate, amorphous (Rest of world)	EI 3.9.1	2022			
Aluminum Hydroxide	Aluminum hydroxide	Aluminum hydroxide (Rest of world)	EI 3.9.1	2022			
Styrene Butadiene Rubber Latex	PET and PA	Polyethylene terephthalate, granulate, amorphous (Rest of world)	EI 3.9.1	2022			
		Market for nylon 6	EI 3.9.1	2022			
Calcium Carbonate	Calcium carbonate	Calcium carbonate, precipitated (Rest of world)	EI 3.9.1	2022			
Carbon Black	Carbon black	Carbon black (Global)	El 3.9.1	2022			
Fume Silica	Silica fume	Silica fume, densified (Global)	EI 3.9.1	2022			
Recycled Polyethylene Terephthalate staple fiber	Polyethylene terephthalate (recycled)	Polyethylene terephthalate, granulate, bottle grade, recycled (Rest of world)	EI 3.9.1	2022			
Polyethylene Terephthalate staple low melting fiber	Polyethylene terephthalate	Polyethylene terephthalate, granulate, bottle grade (Rest of world)	EI 3.9.1	2022			
Hydrocarbon resin	C5 hydrocarbon	C3 hydrocarbon mixture (Rest of world)	EI 3.9.1	2022			
Polyolefin resin	Polyester resin	Polyester resin, unsaturated (Rest of world)	EI 3.9.1	2022			
Magnesium Hydroxide	Magnesium Hydroxide	Magnesium oxide (Rest of world)	EI 3.9.1	2022			
Packing							
Reuseable pallet plastic	HDPE	Market for polyethylene, high density, granulate (Global)	EI 3.9.1	2022			
Carton	Boxboard carton	Folding boxboard carton production (Rest of world)	EI 3.9.1	2022			
Card board	Corrugated board	Corrugated board box production (Rest of world)	EI 3.9.1	2022			
Honey Comb	Corrugated board	Corrugated board box production (Rest of world)	EI 3.9.1	2022			
Wooden Pallet	Wooden Pallet	Wood pellet production (Rest of world)	EI 3.9.1	2022			
Wooden Crate	Wooden Crate	Market for furniture, wooden (Global)	EI 3.9.1	2022			
Transport							

Table 3 Data sources for Feltech Acoustic Carpet Tile Collection



Environmental Product Declaration Global GreenTag^{Cert™} EPD Program Compliant to EN 15804+A2 and ISO 14025

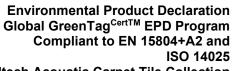
Feltech /	Acoustic	Carpet	Tile	Collection
-----------	----------	--------	------	------------

Component	Material Description	Material Dataset	Data Source	Publication Date
Netherland Freight to Thailand	Aircraft	Transport, freight, aircraft, unspecified (Global)	El 3.9.1	2022
Thailand Freight to Thailand-Sea transport	Container ship	Market for transport, freight, sea, container ship (Global)	EI 3.9.1	2022
Local Supplier Freight to Factory	Lorry	Transport, freight, lorry, unspecified (Rest of world)	EI 3.9.1	2022
Korea Freight to Thailand	Container ship	Market for transport, freight, sea, container ship (Global)	EI 3.9.1	2022
Energy			·	
Grid Electricity for producing	Electricity	Market for electricity, medium voltage (Thailand)	EI 3.9.1	2022
Solar Electricity for producing	Electricity production, solar	Electricity production, photovoltaic, 3 kWp slanted-roof Installation, multi-Si, panel, mounted (Thailand)	EI 3.9.1	2022
Natural gas for producing	Natural gas	Natural gas venting from petroleum/natural gas production (Global)	EI 3.9.1	2022
Water	Tap Water	Tap water production, conventional treatment (Rest of world)	EI 3.9.1	2022
Combustion Heat Conversion Natural Gas	Natural gas	Market for natural gas, liquefied(Global)	EI 3.9.1	2022
Waste treatment				
General waste to energy recovery	Waste incineration to produce electricity	Treatment of residue from mechanical treatment, industrial device, municipal waste incineration (Rest of world)	EI 3.9.1	2022
Liquid waste	wastewater	Treatment of wastewater, average, wastewater treatment(Rest of world)	El 3.9.1	2022
Hazardous waste	Hazardous waste	Market for hazardous waste, for underground deposit (Rest of world)	EI 3.9.1	2022

Data Quality Assessment

The data quality assessment addressed the following parameters: time-related coverage, geographical coverage, technological coverage, precision, completeness, representativeness, consistency, reproducibility, sources of data, and uncertainty.

Table 4 Data quality assessment for the Feltech Acoustic Carpet Tile Collection					
Data Quality Parameter	Data Quality Discussion				
Time-Related Coverage: Age of data and the minimum length of time over which data is collected	The most recent available data are used, based on other considerations such as data quality and similarity to the actual operations. Typically, these data are less than 2 years old (typically 2022). Manufacturer-supplied data (primary data) are based on half annualized production for 2023.				





Feltech Acoustic Carpet Tile Collection

Data Quality Parameter	Data Quality Discussion
Geographical Coverage: Geographical area from which data for unit processes is collected to satisfy the goal of the study	The data used in the analysis provides the best possible representation available with current data. Electricity use for product manufacture is modeled using representative data for Thailand. Surrogate data used in the assessment are representative of global or rest of world operations. Data representative of rest of world operations are considered sufficiently similar to actual processes.
Technology Coverage: Specific technology or technology mix	For the most part, data is representative of the actual technologies used for processing, transportation, and manufacturing operations. Representative fabrication datasets, specific to the type of material, are used to represent the actual processes, as appropriate.
Precision: Measure of the variability of the data values for each data expressed Completeness: Percentage of flow that is measured or estimated	All relevant foreground data is primary data, which is collected from on-site reviewing and supported by professional data input document. The activity data of the enterprise are all from enterprise statistics or on-site measured data, with high precision. The LCA model included all known mass and energy flows for production of Acoustic Carpet Tile Collection. No known processes or activities contributing to more than 1% of the total environmental impact for each indicator are excluded.
Representativeness: Qualitative assessment of the degree to which the data set reflects the true population of interest	In this study, for all background processes representative primary data input based on specific industry averages which derived from reliable databases and the data input for foreground processes all obtained from on-site product related precise investigation. Considerable deviation may exist among actual processes on a site- specific basis; however, such a determination would require detailed data collection throughout the supply chain back to resource extraction.
Consistency: Qualitative assessment of whether the study methodology is applied uniformly to the various components of the analysis	In order to figure out that the LCA methodology can be uniformly applied or not, various component's qualitative assessment is conducted. The primary data input provided by manufacturers is re- checked and recalculated.
Reproducibility: Qualitative assessment of the extent to which information about the methodology and data values would allow an independent practitioner to reproduce the results reported in the study	Based on the description of data and assumptions used, this assessment would be reproducible by other practitioners. All assumptions, models, and data sources are documented.
Sources of the Data: Description of all primary and secondary data sources	Data representing energy use, raw and auxiliary material consumption, and emissions, etc at Feltech's facility in Thailand represent an annual average and are considered of high quality due to the length of time over which these data are collected. For secondary LCI datasets, Ecoinvent v3.9.1 data are used.
Uncertainty of the Information: Uncertainty related to data, models, and assumptions	Uncertainty related to materials in the Acoustic Carpet Tile Collection product is low. Actual supplier data for upstream operations was not available for all suppliers and the study relied upon the use of existing representative datasets. These datasets contained relatively recent data (<3 years).



LCA Scenarios

End of Life stages (C1 - C4, D)

At the end of life, Acoustic Carpet Tile Collection can be disassembled manually, so no emissions are generated during demolition (C1). Assumes a 161 km average distance to disposal and by diesel-powered truck(unspecified) (C2). Assumes that disassembled product are broken up by machine and the PET materials in them are recycled (C3). Non-recyclable waste is disposed of in landfills, and the landfill process is connected to the Ecoinvent 3.9.1 database (C4).

Table 5 C1-C4 and D Scenario Information

Processes	Unit	Acoustic Carpet Tile Collection Scenario Value
Collection process by	kg collected separately	2.5
type	kg collected with mixed construction waste	0
	kg for re-use	0
Recovery system by type	kg for recycling	0.84
kg for energy recovery		0
Safe disposal	kg or product or material for final disposal	1.66
transportation	km	161

Additional Technical Information

The environmental impact category indicators are also reported based on the CML-IA characterization factors according to EN15804.

No substances required to be reported as hazardous (as determined under the Resource Conservation and Recovery Act (RCRA(EPA, n.d.)) are associated with the production of flooring. Please visit <u>https://www.feltech.co.th/en/</u> for additional information regarding product.

Product Results

Table 6 LCA impact indicators, resource use, waste and other measured flows Acronyms, methods and units of impact potentials plus inventory inputs and outputs, are defined below

Impact Potentials	Acronym	Description of Methods	Units
Climate Change biogenic	GWP bio	GWP biogenic	kg CO _{2eq}
Climate Change Iuluc	GWP luluc	GWP land use & change	kg CO _{2eq}
Climate Change fossil	GWP ff	GWP fossil fuels	kg CO _{2eq}
Climate Change total	GWP t	Global Warming Potential	kg CO _{2eq}
Stratospheric Ozone Depletion	ODP	Stratospheric Ozone Loss	kg CFC _{11eq}
Photochemical Ozone Creation	POCP	Summer Smog	kg NMOC _{eq}
Acidification Potential	AP	Accumulated Exceedance	mol H⁺ _{eq}
Eutrophication Freshwater	EP fresh	Excess nutrients freshwater	kg Po _{4 eq}
Eutrophication Marine	EP marine	Excess marine nutrients	kg N _{eq}



Environmental Product Declaration Global GreenTag^{CertTM} EPD Program Compliant to EN 15804+A2 and ISO 14025

Feltech Acoustic Carpet Tile Collection

Impact Potentials	Acronym	Description of Methods	Units
Eutrophication Terrestrial	EP land	Excess Terrestrial nutrients	mol N _{eq}
Mineral & Metal Depletion ²	ADP min	Abiotic Depletion minerals	kg Sb _{eq}
Fossil Fuel Depletion ¹	ADP _{ff}	Abiotic Depletion fossil fuel	MJ _{ncv}
Water Depletion ¹	WDP	Water Deprivation Scarcity	${ m M}^3$ WDP eq
Particulate Matter Emissions	РМ	SETAC-UNE	Disease incidence
Ionizing Radiation, Human Health ³	IRP	Human health effect model	kBq U235 eq
Eco-toxicity (freshwater) ¹	ETP-fw	USEtox	CTUe
Human toxicity, cancer effects ¹	HTP-c	USEtox	CTUh
Human toxicity, non-cancer effects ¹	HTP-nc	USEtox	CTUh
Land use related impacts/ Soil quality ¹	related impacts/ Soil quality ¹ SQP		dimensionless
Resource Use		Acronym	Units
Use of renewable primary energy renewable primary energy resources use materials	PERE	MJ _{NCV}	
Use of renewable primary energy resource raw materials	PERM	MJ _{NCV}	
Total use of renewable primary energy (primary energy and primary energy resound as raw materials)	PERT	MJNCV	
Use of non-renewable primary energy excl renewable primary energy resources use materials	PENRE	MJ _{NCV}	

² The results of this environmental impact indicator shall be used with care as uncertainties on these results are high or as there is limited experience with the indicator.

³ This impact category deals mainly with the eventual impact of low dose ionizing radiation on human health of the nuclear fuel cycle. It does not consider effects due to possible nuclear accidents, occupational exposure nor due to radioactive waste disposal in underground facilities. Potential ionizing radiation from the soil, from radon and from some construction materials is also not measured by this indicator.



Environmental Product Declaration Global GreenTag^{Cert™} EPD Program Compliant to EN 15804+A2 and ISO 14025

Feltech A	Acoustic	Carpet	Tile	Collection
-----------	----------	--------	------	------------

Impact Potentials	Acronym	Description of Methods	Units	
Use of non-renewable primary energy used as raw materials	resources	PENRM	MJNCV	
Total use of non-renewable primar resources (primary energy and prima resources used as raw materials)		PENRT	MJ _{NCV}	
Use of secondary material		SM	kg	
Use of renewable secondary fuels		RSF	MJ _{NCV}	
Use of non-renewable secondary fuels		NRSF MJ _{NCV}		
Use of net fresh water	FW	m3		
Waste Type	Acronym	Units		
Hazardous waste disposed	HWD	kg		
Non-hazardous waste disposed		NHWD	kg	
Radioactive waste disposed		RWD	kg	
Other Outputs		Acronym	Units	
Components for re-use		CRU	kg	
Materials for recycling	MFR	kg		
Materials for energy recovery	MER	kg		
Exported energy		EE	Mjpec	

Note: MJ_{NCV} is MJ, net calorific value, Mj_{pec is} Mj, per energy carrie



Cradle to Gate + modules C1–C4 and module D Inventory

Table 7 Inventory Resource Use Results/1 m2 - Acoustic Carpet Tile Collection

		Product stage	End of life sta	End of life stage			Resource recovery stage
		A1-A3	C1	C2	C3	C4	D
Module Codes	Unit	Production	De- construction demolition	Transport	Waste processing	Disposal	Reuse, Recovery, Recycling
GWP-total	kg CO2 eq	1.32E+01	0.00E+00	7.59E-02	1.57E-01	1.36E+00	-3.50E-02
GWP-luluc	kg CO2 eq	1.26E-02	0.00E+00	3.99E-05	3.47E-04	4.85E-05	-1.07E-05
GWP-biogenic	kg CO2 eq	1.12E-01	0.00E+00	2.01E-05	6.20E-04	1.24E+00	-1.29E-05
GWP-fossil	kg CO2 eq	1.30E+01	0.00E+00	7.58E-02	1.56E-01	1.21E-01	-3.50E-02
ADP-fossil	MJ, net calorific value	1.94E+02	0.00E+00	1.08E+00	2.00E+00	7.69E-01	- 2.34E+00
ADP- minerals&metals	kg Sb eq.	7.72E-05	0.00E+00	2.47E-07	1.58E-07	1.39E-07	-2.36E-08
EP-freshwater	kg P eq.	3.19E-03	0.00E+00	6.20E-06	9.84E-05	3.54E-05	-1.77E-06
POCP	kg NMVOC eq.	4.55E-02	0.00E+00	2.51E-04	3.64E-04	8.20E-04	-2.76E-04
AP	mol H+eq.	5.73E-02	0.00E+00	1.88E-04	5.10E-04	3.81E-04	-1.46E-04
EP-terrestrial	mol N eq	1.28E-01	0.00E+00	4.70E-04	9.95E-04	1.08E-03	-4.31E-04
EP-marine	kg N eq.	1.38E-02	0.00E+00	4.58E-05	1.10E-04	3.97E-03	-3.94E-05
ODP	kg CFC 11 eq.	5.45E-06	0.00E+00	1.19E-09	3.28E-09	7.86E-10	-4.67E-09
WDP	m3 world eq	5.28E+00	0.00E+00	5.13E-03	2.79E-02	7.04E-03	-2.16E-03
See Table 7 for additional information							



		Product stage	End of life stage			Resource recovery stage	
		A1-A3	C1	C2	C3	C4	D
Module Codes	Unit	Production	De- construction demolition	Transport	Waste processing	Disposal	Reuse, Recovery, Recycling
ETP-fw	CTUe	5.61E+01	0.00E+00	5.83E-01	2.81E-01	5.73E+00	-4.76E-02
HTP-c	CTUh	7.28E-09	0.00E+00	3.45E-11	3.09E-11	7.16E-11	-1.67E-11
HTP-nc	CTUh	1.16E-07	0.00E+00	7.76E-10	9.72E-10	3.27E-09	-1.32E-10
SQP	dimensionless	4.44E+01	0.00E+00	6.46E-01	9.96E-02	1.33E+00	-2.22E-02
PM	Disease incidence	6.94E-07	0.00E+00	5.65E-09	1.08E-09	4.97E-09	-4.84E-10
IRP	kBq U235 eq	1.89E-01	0.00E+00	9.20E-04	4.25E-04	2.82E-03	-2.31E-04
See	Table 7 for additi	onal informatio	n				

Table 8 Optional Indicators - Acoustic Carpet Tile Collection



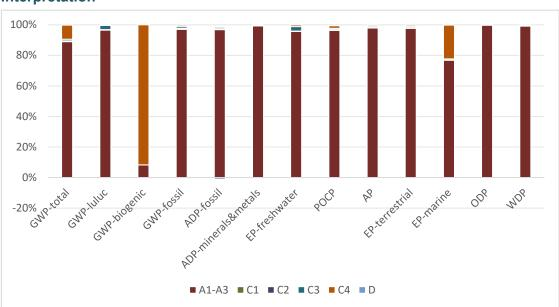
	Product stage	End of life stage			Resource recovery stage	
	A1-A3	C1	C2	C3	C4	D
	Production	De- construction demolition	Transport	Waste processing	Disposal	Reuse, Recovery, Recycling
MJ _{NCV}	5.47E+00		1.38E-02		3.59E-02	-
MJ_{NCV}	7.93E+00	0.00E+00	0.00E+00	0.00E+00	0.00E+00	-
MJ_{NCV}	1.34E+01	0.00E+00	1.38E-02	8.01E-02	3.59E-02	-
MJ_{NCV}	1.24E+02	0.00E+00	1.08E+00	2.00E+00	7.69E-01	-
MJ _{NCV}	7.00E+01	0.00E+00	0.00E+00	0.00E+00	0.00E+00	-
MJ _{NCV}	1.94E+02	0.00E+00	1.08E+00	2.00E+00	7.69E-01	-
kg	6.19E-01	0.00E+00	0.00E+00	0.00E+00	0.00E+00	-
MJ_{NCV}	1.76E+00	0.00E+00	0.00E+00	0.00E+00	0.00E+00	-
MJ _{NCV}	1.30E+01	0.00E+00	4.86E-01	0.00E+00	0.00E+00	-
m ³	3.51E-02	0.00E+00	6.78E-05	5.97E-04	1.54E-04	-
Unit						
kg	6.00E-02	0.00E+00	0.00E+00	0.00E+00	0.00E+00	-
kg	1.68E-01	0.00E+00	0.00E+00	0.00E+00	1.66E+00	-
kg	1.23E-04	0.00E+00	0.00E+00	0.00E+00	0.00E+00	-
Unit						
kg	0.00E+00	0.00E+00	0.00E+00	0.00E+00	0.00E+00	-
kg	1.60E-02	0.00E+00	0.00E+00	0.00E+00	8.40E-01	-
kg	1.67E-01	0.00E+00	0.00E+00	0.00E+00	0.00E+00	-
Mjpec	1.96E+00	0.00E+00	0.00E+00	0.00E+00	0.00E+00	-
	MJNCV MJNCV MJNCV kg MJNCV MJNCV MJNCV MJNCV MJNCV MJNCV MJNCV MJNCV MJNCV MJNCV MJNCV MJNCV MJNCV MJNCV	A1-A3 Production Unit MJNCV 5.47E+00 MJNCV 7.93E+00 MJNCV 1.34E+01 MJNCV 1.24E+02 MJNCV 1.94E+02 MJNCV 1.76E+00 MJNCV 1.30E+01 MJNCV 1.68E-01 kg 0.00E+02 kg 1.63E-01 kg 1.60E-02 kg 1.60E-02	A1-A3C1De- construction demolitionProductionProductionMJNCV5.47E+00MJNCV7.93E+00MJNCV1.34E+010.00E+00MJNCV1.24E+020.00E+00MJNCV1.94E+020.00E+00MJNCV1.30E+010.00E+00MJNCV1.30E+010.00E+00MJNCV1.30E+010.00E+00MJNCV1.30E+010.00E+00MJNCV1.30E+010.00E+00MJNCV1.30E+010.00E+00MJNCV1.30E+010.00E+00MJNCV1.60E-020.00E+00kg0.00E+00kg1.60E-020.00E+00kg1.60E-020.00E+00kg1.60E-020.00E+00kg1.67E-010.00E+00kg1.67E-010.00E+00kg1.67E-010.00E+00kg1.67E-000.00E+00kg1.67E-010.00E+00kg1.67E-010.00E+00	A1-A3C1C2De- constructionTransportProductionDe- constructionTransportUnit	A1-A3C1C2C3De- construction demolitionImage and the processingWaste processingProductionDe- construction demolitionImage and the processingUnitMJNCV5.47E+000.00E+001.38E-028.01E-02MJNCV7.93E+000.00E+001.38E-028.01E-02MJNCV1.34E+010.00E+001.08E+002.00E+00MJNCV1.24E+020.00E+001.08E+002.00E+00MJNCV7.00E+010.00E+000.00E+000.00E+00MJNCV1.94E+020.00E+000.00E+000.00E+00MJNCV1.76E+000.00E+000.00E+000.00E+00MJNCV1.30E+010.00E+000.00E+000.00E+00MJNCV1.30E+010.00E+000.00E+000.00E+00MJNCV1.30E+010.00E+000.00E+000.00E+00MJNCV1.30E+010.00E+000.00E+000.00E+00MJNCV1.30E+010.00E+000.00E+000.00E+00MJNCV1.30E+010.00E+000.00E+000.00E+00MJNCV1.68E-010.00E+000.00E+000.00E+00MJ1.63E-010.00E+000.00E+000.00E+00MJNCV1.60E-020.00E+000.00E+000.00E+00MJNCV1.60E-020.00E+000.00E+000.00E+00MJNCV1.60E-020.00E+000.00E+000.00E+00MJNCV1.60E-020.00E+000.00E+000.00E+00<	A1-A3C1C2C3C4ProductionDe- constructionTransportWaste processingDisposalProduction0.00E+001.38E-028.01E-023.59E-02MJNCV5.47E+000.00E+001.38E-028.01E-023.59E-02MJNCV7.93E+000.00E+001.38E-028.01E-023.59E-02MJNCV1.34E+010.00E+001.38E-028.01E-023.59E-02MJNCV1.24E+020.00E+001.08E+002.00E+007.69E-01MJNCV1.04E+020.00E+000.00E+000.00E+000.00E+00MJNCV1.94E+020.00E+000.00E+000.00E+000.00E+00MJNCV1.76E+000.00E+000.00E+000.00E+000.00E+00MJNCV1.30E+010.00E+000.00E+000.00E+000.00E+00MJNCV1.30E+010.00E+000.00E+000.00E+000.00E+00MJNCV1.30E+010.00E+000.00E+000.00E+000.00E+00MJNCV1.68E-010.00E+000.00E+000.00E+000.00E+00MJNCV1.68E-010.00E+000.00E+000.00E+000.00E+00MJNCV1.68E-010.00E+000.00E+000.00E+000.00E+00MJNCV1.68E-010.00E+000.00E+000.00E+000.00E+00MJNCV1.68E-010.00E+000.00E+000.00E+000.00E+00MJNCV1.68E-010.00E+000.00E+000.00E+000.00E+00MJNCV1.68

Table 9 Resource Use and other environmental flows - Acoustic Carpet Tile Collection

See Table 7 for additional information



Table 10 Biogenic Carbon at Factory Gate (A1-A3)					
Biogenic Carbon	Unit	Acoustic Carpet Tile Collection			
Biogenic carbon content in product	kg C⁴	0			
Biogenic carbon content in accompanying	kg C	0.8975			



Interpretation

Figure 3 Acoustic Carpet Tile Collection each stage contribution to LCA results

Shown in Figure 3, the A1-A3 manufacturing module presents the highest proportion of total environmental impacts for all indicators in the modelled life-cycle modules (A1-A3, C1-C4 and D) except GWP-Biogenic. GWP-Biogenic is higher in C4 than A1-A3 because conventional landfill of domestic waste will produce methane, which has an impact on GWP-biogenic. This has been determined by the background database Ecoinvent 3.9.1's treatment of municipal solid waste.

The wastewater generated from the used water is divided into two parts, one part needs to be discharged after WWT wastewater treatment, and the other part is directly discharged into the municipal wastewater system, therefore this part is not included in the inventory.

The LCA study has been carried out based on available data, information, regional and global knowledge and experience to achieve more possible accuracy, completeness and representation of the results.

⁴ 1 kg biogenic carbon is equivalent to 44/12 kg of CO2.



References for this EPD

- 1. Ecoinvent, Switzerland.Ecoinvent database. http://www.ecoinvent.org/
- EN 15804:2012+A2:2019: Sustainability of construction works Environmental product declarations - Core rules for the product category of construction products, CEN
- ISO 14025:2006 Environmental labelling & declarations Type III EPDs Principles & procedures ISO 14031:1999 EM: Environmental performance evaluation: Guidelines
- **4.** ISO 14040:2006: Life cycle assessment (LCA): Principles & framework
- 5. ISO 14044:2006: LCA: Requirement & guideline for data review: LCI; LCIA, Interpretation results
- 6. Global GreenTag International. Product Category Rules. Sub-PCR FC:2022 V1 Interior Floor Coverings V1.http://www.globalgreentag.com/greentag-epd-program
- 7. Global GreenTag International. General Program Instructions Version 2.1. http://www.globalgreentag.com/greentag-epd-program
- **8.** Product Environmental Footprint Category Rules Guidance, Version 6.3, May, 2018